
# PRODUCT DATA SHEET





# SUBMERSIBLE PUMP WITH MAGNETIC COUPLING NMT+SPECIAL DESIGN FOR ZONE 0



## SUBMERSIBLE PUMP **NMT**

## **Description / Application**

The type NMT is a volute casing submersible pump with shaft seal according to the principle of the two-pipe pump, i. e. separate shaft sealing pipe and pressure pipe. The hydraulic pump part is arranged in the container or in the pumped medium.

The connection is made by a multi-level shaft and pipe string. With the NMT, submersible length of up to 6 meters are possible with a flow rate of up to 1000 m<sup>3</sup>/h [4400 gpm].

The pump has a permanent magnet coupling, and the containment shell hermetically seals the fluid to the outside. The direct mounting of the drive motor eliminates additional bearings and the mechanical coupling.

## **Applications**

- Oil & Gas
- Chemistry & Petrochemistry
- Offshore
- Ship technology & Marine
- Refueling equipment & Aviation
- Tank storages & Tank farms
- Renewable energy & Environmental Engineering



# SUBMERSIBLE PUMP **NMT**

#### **Technical Data**

#### Design

Pump type	Volute casing pump
Stages	Single-stage
Sealing	Magnetic coupling
Set-up	Vertical
Self-priming	No
Bearings	Sleeve bearing
Lubrication	Grease

#### **Material**

Spheroidal graphite iron (EN-GJS) / Cast steel (GP-240 GH), Austenitic cast steel (1.4408/1.4571), Duplex (1.4517), Ni-Based (2.4686)

#### **Technical Data**

1000 m³/h [4400 gpm]
250 m [820 ft]
16 bar [232 psi/1.6 MPa]
200°C [390°F]
3500 rpm

<sup>\*</sup> depending on size and speed

#### Norm

ISO 2858 / ISO 15783

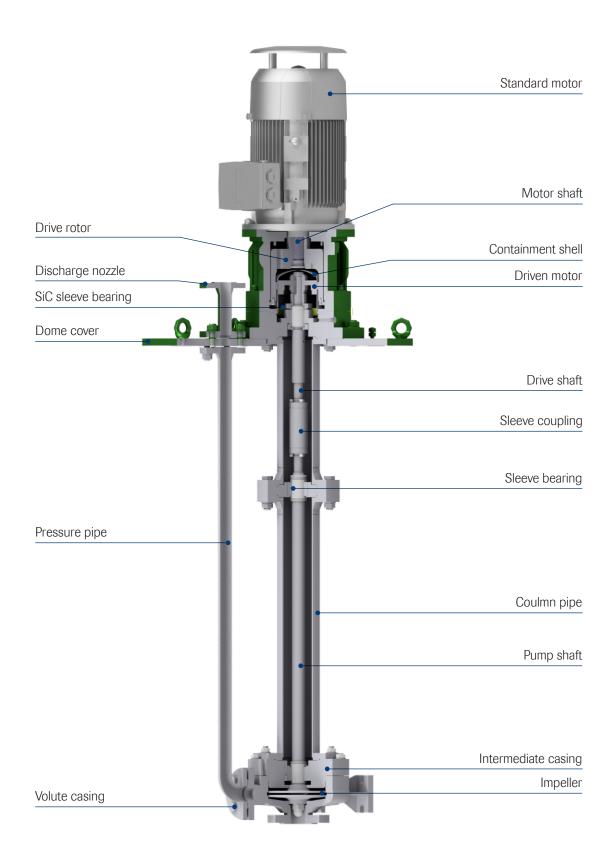
Explosion protection Category 1 / Zone 0

<sup>\*\*</sup> higher temperatures and pressures on request



# SUBMERSIBLE PUMP **NMT**

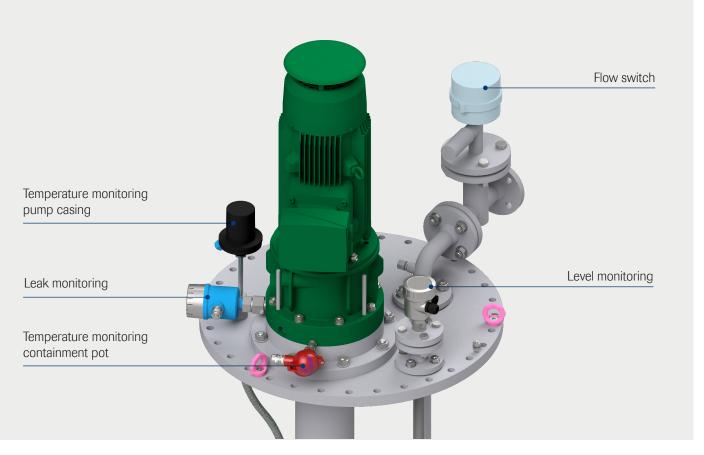
## **Sectional View / Standard Design**

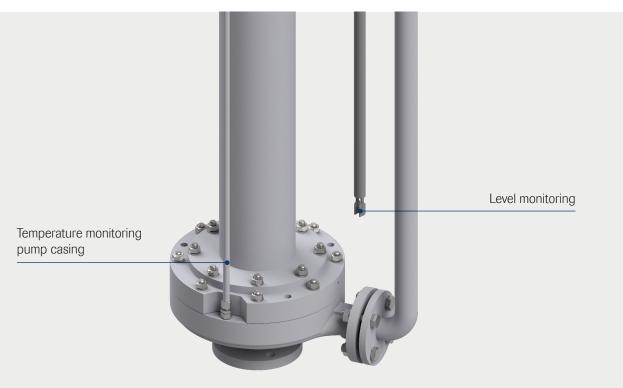




# SUBMERSIBLE PUMP NMT CAT.1

Type-tested ATEX-design









# SUBMERSIBLE PUMP NMT CAT.1

Type-tested ATEX-design

Category 1 - Submersible pumps are used to pump flammable, light flammable and highly flammable liquids from zone 0. The liquids must belong to temperature classes T1 to T4.

An EU type-examination certificate issued by the notified body confirms compliance with the essential health and safety requirements of the Explosion Directive for the design of these submersible pumps.

## **Diverse security concept**

A level monitor in the tank ensures that there is sufficient liquid coverage during operation of the pump. A flow switch ensures a defined minimum flow rate. Temperature monitoring on the pump body prevents the pump casing from heating up excessively. The entire safety chain must be checked regularly as part of maintenance measures. With this concept, the failure of a monitoring device is to be viewed as a rare malfunction. The simultaneous failure of several monitoring devices is sufficiently unlikely.



## **Address**

Dickow Pumpen GmbH & Co. KG Siemensstrasse 22 D-84478 Waldkraiburg

## Phone

+49 (0)8638 602-0

#### Internet

info@dickow.de www.dickow.de

Homepage:

